How To Crochet Cute Things For Your Cats



Are you a cat lover looking to spoil your feline friend with adorable crocheted accessories? Look no further! In this article, we will guide you through the process of crocheting cute handmade items for your cats. From cozy blankets to playful toys, your furry companions will be delighted with these handmade creations.

Materials You Will Need

Before diving into crocheting, gather the following materials:



How to Crochet Cute Things for Your Cats: Knitting Kittie's Things Tutorials for Beginners

by Charles Avery Amsden(Kindle Edition)

★ ★ ★ ★ 4 out of 5

Language : English
File size : 24970 KB
Text-to-Speech : Enabled
Screen Reader : Supported
Enhanced typesetting: Enabled
Print length : 58 pages
Lending : Enabled



- Yarn in various colors
- Crochet hooks (sizes will depend on your chosen project)
- Scissors
- Yarn needle

Crochet Toy Mice

If your cats enjoy playing with small, stuffed toys, crochet toy mice are the perfect project to start with. These cute mice will keep your cats entertained for hours!



Here's a step-by-step guide to crocheting toy mice:

- 1. Start by crocheting a magic ring with your desired colored yarn.
- 2. Create the base of the mouse by crocheting six single crochet stitches into the magic ring, then join the round with a slip stitch.

- 3. Continue to the next round, increasing each stitch by working two single crochet stitches into every stitch of the previous round.
- 4. Repeat the previous step for a few more rounds until you achieve the desired size for the body of the mouse.
- 5. Decrease the stitches in the next few rounds to form the mouse's head and secure the stuffing inside.
- 6. Embroider eyes and a nose using contrasting colored yarn.
- 7. Finally, sew small ears on top of the head, and your crochet toy mouse is ready for playtime!

Crochet Cozy Blanket

If you want to provide your cats with a comfortable place to rest or sleep, crocheting a cozy blanket is a fantastic option. With your favorite yarn colors, you can create a soft and stylish blanket your cats will love to curl up on.



Follow these steps to crochet a cozy blanket:

- 1. Start by chaining a multiple of your desired width (e.g., 60).
- 2. Row 1: Double crochet in the fourth chain from the hook and in each chain across.

- 3. Row 2: Chain three (counts as the first double crochet) and turn your work.

 Double crochet in each stitch across.
- 4. Repeat Row 2 until you achieve your desired length.
- 5. Fasten off and weave in any loose ends.

You can create a striped or patterned blanket by using different colored yarns or changing the stitch pattern. Let your creativity shine!

Crochet Catnip Toys

Catnip toys are a fantastic way to entertain your cats and provide them with stimulation. Crocheting catnip toys is easy and requires only a few materials, making it a great option for beginners.



Here's a simple guide to crocheting catnip toys:

- 1. Start by crocheting a magic ring with your chosen colored yarn.
- 2. Create the base of the toy by crocheting six single crochet stitches into the magic ring.

- 3. Continue to the next round, increasing each stitch by working two single crochet stitches into every stitch of the previous round.
- 4. Repeat the previous step for a few more rounds until you achieve the desired size for the toy.
- 5. Stuff the toy with catnip, leaving enough room to securely close the opening.
- 6. Finish crocheting the toy and sew up the opening.

Crocheting cute things for your cats is a rewarding and enjoyable hobby. Not only will your cats appreciate the handmade love, but you'll also have fun while crafting these adorable items. Let your creativity run wild, experiment with different patterns and colors, and watch as your cats enjoy their new crocheted treasures.

Remember, the key to success in crocheting is practice, so don't be discouraged if your first attempts feel challenging. With time and patience, you'll become a pro at making cute crochet items for your beloved feline friends.



How to Crochet Cute Things for Your Cats: Knitting Kittie's Things Tutorials for Beginners


by Charles Avery Amsden(Kindle Edition)

★ ★ ★ ★ 4 out of 5

Language : English
File size : 24970 KB
Text-to-Speech : Enabled
Screen Reader : Supported
Enhanced typesetting : Enabled
Print length : 58 pages
Lending : Enabled




Do you have cats? I do and I love them – so much that I always look for ways to improve their lives. This is why I am so excited to bring you my latest crochet pattern collection. I've found many fun and easy patterns that will let you crochet or knit so many wonderful things for your little kitty. From beds and toys and hats, there is a crochet or knit pattern in here that is perfect for your cat. Or, should I say purrfect...



Soldiers League: The Story of Army Rugby League

The Origin and History The Soldiers League, also known as the Army Rugby League, has a rich history that dates back to the early 20th century. Initially established...




Film Quiz Francesco - Test Your Movie Knowledge!

Are you a true movie buff? Do you think you know everything about films? Put your knowledge to the test with the ultimate Film Quiz Francesco! This interactive guiz...




Driving Consumer Engagement In Social Media

: Social media has revolutionized the way brands and consumers interact. Platforms like Facebook, Instagram, Twitter, and YouTube have created...



All You Need To Know About The Pacific Ocean Ocean For Kids Children

The Pacific Ocean is the largest ocean in the world, covering more than 60 million square miles. It stretches from the Arctic in the north to the Antarctic in the south and...



Unveiling the Intriguing World of Complex Wave Dynamics on Thin Films: A Fascinating Journey into the Unknown

The study of complex wave dynamics on thin films has captured the imagination of scientists and researchers for decades. Through years of research and...



Unraveling the Mysterious Journey of "The Nurse And The Navigator"

Once upon a time, in a world of endless possibilities, there existed an intriguing tale called "The Nurse And The Navigator." This enchanting story embarks on a remarkable...



How To Change Your Child's Attitude and Behavior in Days

Parenting can be both challenging and rewarding. As your child grows, you may find yourself facing behavior and attitude issues that leave you wondering how to steer...



10 Groundbreaking Contributions Through Science And Technology That Changed the World

Science and technology have always been at the forefront of human advancement. From ancient civilizations to modern times, our ability to innovate and discover new...